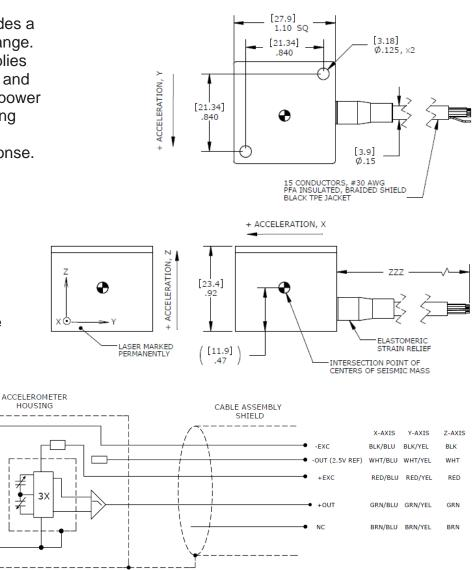
MEMS Triaxial Accelerometer DC Response, Ultra-Stable Accurate Temp Compensation Signal Conditioned Output 5,000g Over-Range Protection

The Model 4630 is an ultra-stable triaxial accelerometer offering both static and dynamic response. The silicon MEMS accelerometer incorporates integral temperature compensation that provides a stable output over a wide operating range. The three independent circuit assemblies have independent signal conditioning and can operate on common or separate power supplies. The advanced MEMS sensing elements are gas damped in order to provide a wide stable frequency response.

4630-002

dimensions

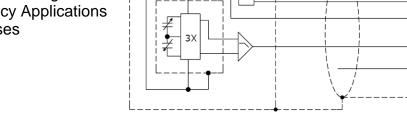


FEATURES

- Three Independent Circuits
- Low Current Consumption .
- Ranges: ±2g to ±200g .
- Gas Damped, DC Response •
- **High Over-Range Protection**
- -55°C to +125°C Operating Range .
- Low Transverse Sensitivity

APPLICATIONS

- Transportation .
- Vibration/Shock Monitoring .
- Road Vehicle Testing
- Low Frequency Applications
- Modal Analyses



Model 4630 Accelerometer

performance specifications

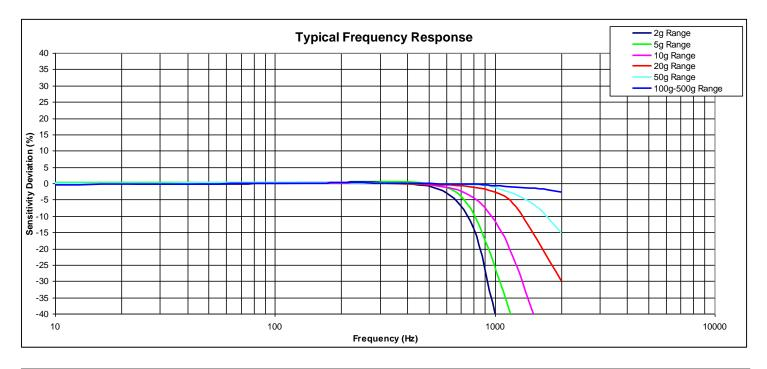
All values are typical at +24°C, 80Hz and 12Vdc excitation unless otherwise stated. Measurement Specialties reserves the right to update and change these specifications without notice. Standard product parameters are described in PSC-1004 for Plug & Play DC Accelerometers.

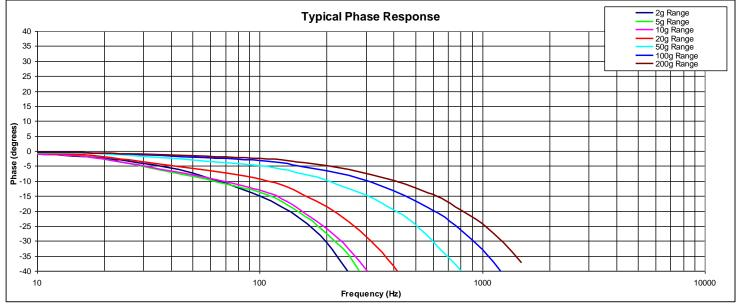
Parameters DYNAMIC Range (g)		±2	±5	±10	±20	±30	±50	±100	±200	Notes	
Sensitivity (mV/g) Frequency Response (Hz) Natural Frequency (Hz)		1000 0-200 700	400 0-600 800	200 0-800 1000	100 0-800 1500	67 0-800 1500	40 0-800 4000	20 0-1000 6000	10 0-1000 8000	±5% ¹	
Non-Linearity (%FSO) Transverse Sensitivity (%) Damping Ratio Shock Limit (g)		±0.5 <3 0.7 2000	±0.5 <3 0.7 5000	±0.5 <3 0.7 5000	±0.5 <3 0.7 5000	±0.5 <3 0.7 5000	±0.5 <3 0.7 5000	±0.5 <3 0.7 5000	±0.5 <3 0.6 5000	<1 Typical	
Residual Noise (µV RMS) Spectral Noise (µg/√Hz)		550 38	700 71	750 126	1100 379	750 378	750 632	800 1265	800 2530	Passband Passband	
ELECTRICALZero Acceleration Output (mV) ± 50 Excitation Voltage (Vdc)8 to 36Excitation Current (mA) $<15 (<5 \text{ per channel})$ Bias Voltage (Vdc)2.5Output Resistance (Ω) <100 Full Scale Output Voltage (V) ± 2 Insulation Resistance ($M\Omega$) >100 Turn On Time (machine) >100							Differential @100Vdc				
Turn On Time (msec) Ground Isolation		<100 Isolated from Mounting Surface									
ENVIRONMENTAL Thermal Zero Shift (%FSO/°C) Thermal Sensitivity Shift (%/°C) Operating Temperature (°C) Storage Temperature (°C) Housing (Active Element & Electronics) Humidity (Housing)		±0.004 ±0.010 -55 to 125 -55 to 125 Hermetic Solder Seal Epoxy Seal, IP65								Typical Typical	
PHYSICAL Case Material Cable Weight (grams) Mounting Mounting Torque		Anodized Aluminum 15x #30 AWG Conductors PFA Insulated Leads, Braided Shield, TPE Jacket 40 2x #4 or M3 Screws 6 lb-in (0.7 N-m)									
Calibration supplied:	CS-FREQ-0	100 NI	NIST Traceable Amplitude Calibration from 20Hz to $\pm 5\%$ Frequency Response Limit 1								
Supplied accessories:	AC-D02855	2x	2x #4-40 (1 ^{1/8} length) Socket Head Cap Screw and Washer								
Optional accessories:	121	3-0	3-Channel Precision Low Noise DC Amplifier								

The information in this sheet has been carefully reviewed and is believed to be accurate; however, no responsibility is assumed for inaccuracies. Furthermore, this information does not convey to the purchaser of such devices any license under the patent rights to the manufacturer. Measurement Specialties, Inc. reserves the right to make changes without further notice to any product herein. Measurement Specialties, Inc. makes no warranty, representation or guarantee regarding the suitability of its product for any particular purpose, nor does Measurement Specialties, Inc. assume any liability arising out of the application or use of any product or circuit and specifically disclaims any and all liability, including without limitation consequential or incidental damages. Typical parameters can and do vary in different applications. All operating parameters must be validated for each customer application by customer's technical experts. Measurement Specialties, Inc. does not convey any license under its patent rights nor the rights of others.

Model 4630 Accelerometer

performance specifications



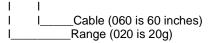


ordering info

PART NUMBERING

Model Number+Range+Cable Length

4630-GGG-ZZZ-C



Example: 4630-020-060-C Model 4630, 20g, 60" (5ft) Cable